

Nomenclature

- ✓ Forage nutritive value = chemical composition, digestibility, and nature of digested products of forage
- ✓ Forage quality = product per animal. Forage quality is measured when forage quantity and animal genetic potential are not limiting, and forage is the sole source of energy and protein (Moot and Moore, 1985)

2

Nomenclature

- ✓ Protein
 - ✓ CP = crude protein (%)
- Energy
 - ✓ TDN = total digestible nutrients (%)

 - ✓ GE = gross energy (Mcal/lb) ✓ ME = metabolizable energy (Mcal/lb)
 - ✓ NE = net energy (Mcal/lb)

Nomenclature ✓ Fiber ✓ NDF = neutral detergent fiber (%) (hemicellulose, cellulose, lignin) ✓ ADF = acid detergent fiber (%) (cellulose, lignin)

4

Nomenclature

✓ Forage Quality Indicator – Relative Feed Value (RFV)

✓ RFV = DMI*DDM/1.29

DMI = 120 / NDF and DDM = 88.9 – 0.779*ADF


5


Nutritional Requirement

✓ Beef Cattle DM, TDN, and CP requirements Class DM TDN СР (lbs) (%) (%) Dry cow mid preg 48 Mature cow 10# milk 30 56 9 2 yr old lact cow 21 63

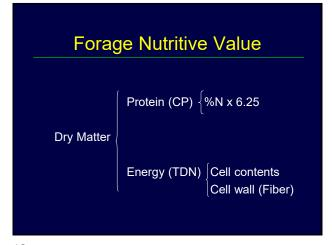
Supplementation					
requireme		olementation t lacement heife ntrations		hay with	
Hay (% TDN)	Gain (lb/d)	lb corn/heifer/d	lb corn/100 d	\$/heifer/100d*	
48	1.0	4.4	440	52	
54	1.0	1.1	110	13	
56	1.0	0	0	0	

	Ha	ay	
✓ Hay va	lue calcu	lation: \$/ I	b TDN
Example:	\$ 70 / ro	und bale	
Weight (lb)	TDN (%)	TDN/bale	\$ / TDN
	60	600	0.12
1000	00	333	





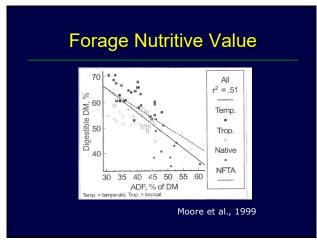
Forage	Nutritive Value
	/ Protein
	Lipids
	Sugars
	Starch
Dry Matter	Pectin
	Cellulose
	Hemicellulose
	Lignin
	Mineral
	Vitamins



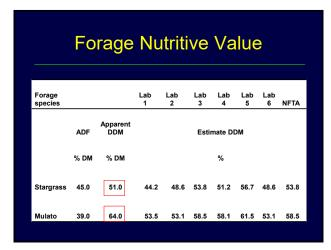
Forage Nutritive Value

- ✓ Neutral detergent fiber has an inverse correlation with intake
- ✓ Acid detergent fiber has an inverse correlation with digestibility
- ✓ The majority of the laboratories uses ADF for energy determination in forages

13



14




Forage Sampling


- √ The result of the forage testing will be only as good as your sample
- ✓ The sample should be representative and collected correctly

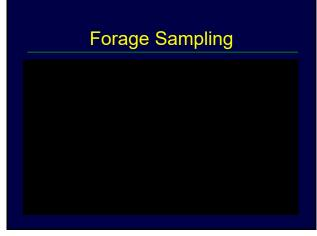
16

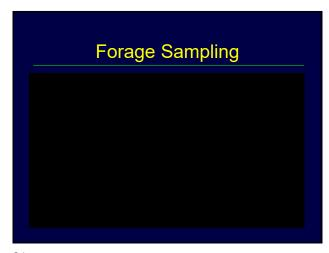


17









Forage Sampling

- ✓ Samples should be placed in paper or plastic bags and mailed to the laboratory ASAP
- ✓ Fresh forage and haylage/silage may change the composition if stored for long periods of time after sampling

22

UF/IFAS Forage Extension Laboratory

- ✓ Methods
- CP determined by combustion
- IVDMD determined by digestion in Ankom bags followed by NDF procedure

23

UF/IFAS Forage Extension Laboratory

- ✓ Two weeks turn around
- ✓ The FEL charges \$ 7.00 / sample

UF/IFAS Forage Extension Laboratory

- ✓ http://rcrec-ona.ifas.ufl.edu
- ✓ Forage Extension Lab
- ✓ General form or Dairy check-off form

26

UFFICKIE	Forage Extension Laboratory Natl Experiment Retire, Cas Ft. 200d Phone (Rel), 791215 and 200
Mailing Address (please print)
Name	Phone
Address	
	R. 7e
Date	E-mail
Type of forage: P	lease mark one
□н	y Haylage Slage Pasture Stockpiled Forage
Enterprise:	ef Dairy Horse Hay Others
Fill in one line pe	sample and additional sheets for more than 4 samples
Lab use Only	Sample ID
Payments	
\$ 5.00 per sample	
Totals	
	ey OrderCosh
Checks pay to the or	der of University of Forida
The Foundation for to bank Opportunity to the	

UF/IFAS Forage Extension Laboratory

✓ If the producer would like additional information in the forage testing or the nutritive value of concentrate feed, a different laboratory needs to be considered

✓ Please contact the RCREC – Ona, FL for information on additional laboratories

28

Support Publication

✓ EDIS – Forage Testing (SS-AGR 63)

✓ Average nutritive value for forage samples submitted by producer from Florida

29

Forage Testing Results 2020

Species	CP (%)	TDN (%)
Bermudagrass	10.9	51.7
Stargrass	9.8	51.0
Limpograss	4.1	53.0
Bahiagrass	7.2	50.0
Rhizoma Peanut	14.2	68.8

